## INTERNAL QUALITY ASSURANCE CELL (IQAC)

# Annual Quality Assurance Report (AQAR) 2016-17



Government post Graduate college Berinag, Uttarakhand

Submitted to

NATIONAL ASSESSMENT AND ACCREDITATION COUNCIL

Bengaluru - 560 072

# Govt. P.G.College Berinag 1.1 Name of the Institution P.O. Berinag 1.2 Address Line 1 Berinag Address Line 2 **District- Pithoragarh** City/Town Uttarakhand State 262531 Pin Code pgcollegeberinag@gmail.com Institution e-mail address 05964-244641 Contact Nos. Dr. D.K. Pande Name of the Head of the Institution: Tel. No. with STD Code: 05694-244641 9719413050 Mobile: Dr. J.N. Pant Name of the IQAC Co-ordinator: Mobile: 9411347657

Part – A

### I. Details of the Institution

IQAC e-mail address:	pgcollegeberinag@gmail.com	
1.3 NAAC Track ID (For ex. MHCO	OGN 18879) _	

1.4 NAAC Executive Committee No. & Date: (For Example EC/32/A&A/143 dated 3-5-2004. This EC no. is available in the right corner- bottom of your institution's Accreditation Certificate)

1.5 Website address:

www.gpgcberinag.org

Web-link of the AQAR:

gpgcbering.org/AQAR2016-17.doc

For ex. http://www.ladykeanecollege.edu.in/AQAR2012-13.doc

1.6 Accreditation Details

Sl. No. Cycle	Cruele	c. Crada	CCDA	Year of	Validity		
51. IN	0.	Cycle	Grade	CGPA	Grade CGPA	Accreditation	Period
1		1 <sup>st</sup> Cycle	B+		2004	2009	
2		2 <sup>nd</sup> Cycle					
3		3 <sup>rd</sup> Cycle					
4		4 <sup>th</sup> Cycle					

1.7 Date of Establishment of IQAC :

DD/MM/YYYY

08/07/2016

**1.8 AQAR for the year** (for example 2010-11)

2016-17

1.9 Details of the previous year's AQAR submitted to NAAC after the latest Assessment and Accreditation by NAAC ((for example AQAR 2010-11submitted to NAAC on 12-10-2011)

- i. AQAR 2012-13 submitted to NAAC on 10/05/2018
- ii. AQAR 2013-14 submitted to NAAC on 10/05/2018
- iii. AQAR 2014-15 submitted to NAAC on 10/05/2018
- iv. AQAR 2015-16 submitted to NAAC on 10/05/2018
- v. AQAR 2016-17 submitted to NAAC on 10/05/2018

1.10 Institutional Status	
University St	ate 🗸 Central 🗌 Deemed 🗌 Private 🦳
Affiliated College Ye	es 🗸 No
Constituent College Ye	es No 🗸
Autonomous college of UGC Ye	es No 🗸
Regulatory Agency approved Instituti	on Yes No 🗸
(eg. AICTE, BCI, MCI, PCI, NCI)	
Type of Institution Co-education	Men Women
Urban	Rural / Tribal
Financial Status Grant-in-aid	$ \qquad \qquad$
Grant-in-aid +	Self Financing Totally Self-financing
1.11 Type of Faculty/Programme	
Arts 🖌 Science 🖌	Commerce Law PEI (Phys Edu)
TEI (Edu) Engineering	Health Science Management
Others (Specify)	
1.12 Name of the Affiliating University (	for the Colleges)

### 1.13 Special status conferred by Central/ State Government-- UGC/CSIR/DST/DBT/ICMR etc

Autonomy by State/Central Govt. / Universit	
University with Potential for Excellence	- UGC-CPE -
DST Star Scheme	- UGC-CE -
UGC-Special Assistance Programme	- DST-FIST -
UGC-Innovative PG programmes	- Any other ( <i>Specify</i> ) -
UGC-COP Programmes 2. IQAC Composition and Activ	
<u> </u>	
2.1 No. of Teachers	5
2.2 No. of Administrative/Technical staff	1
2.3 No. of students	-
2.4 No. of Management representatives	-
2.5 No. of Alumni	-
2. 6 No. of any other stakeholder and	1
community representatives	
2.7 No. of Employers/ Industrialists	-
2.8 No. of other External Experts	-
2.9 Total No. of members	7
<ul><li>2.10 No. of IQAC meetings held 02</li><li>2.11 No. of meetings with various stakeholders:</li></ul>	$(Annexure-01\&02)$ No Faculty $\checkmark$
Non-Teaching Staff Students	Alumni Others

2.12 Has IQAC received any funding from	year? Yes	No	$\checkmark$	
If yes, mention the amount				

#### 2.13 Seminars and Conferences (only quality related)

(i) No. of Seminars/Conferences/ Workshops/Symposia organized by the IQAC

Total Nos.	0	International	National	State		Institution Level	1	
(ii) Themes		itutional level work ned at the use of ICT a			r facul	ty		

#### 2.14 Significant Activities and contributions made by IQAC

*continuous working of IQAC towards improving teaching and learning
environment
*preparatory and tutorial classes in mathematics for weaker students.
*fulfilling social responsibility by organizing awareness programmes
through NSS.
*Sowing the seeds of D library.
*striving to make campus smoking and polythene free

2.15 Plan of Action by IQAC/Outcome

The plan of action chalked out by the IQAC in the beginning of the year towards quality Enhancement and the outcome achieved by the end of the year \*

Plan of Action	Achievements
Admission to be given on the basis	Merit wise admission were given and
of merit	number admissions did not exceed the
	allotted seats to the college
Preparatory/tutorial classes	in maths preparatory classes were held
should be arranged for weaker	for new entrants and tutorials were
students	given to weak students
Assignments should be given	assignments were given and evaluated
Awareness programmes should be	voters awareness programme was
undertaken	undertaken and cleanliness drives were
	also carried by NSS
Energizing the activities of	departments organized co curricular
department forum	activities like poster competition and
	talks on relevant topics

\* Attach the Academic Calendar of the year as Annexure.

2.15 Whether the AQAR was placed in statutory body Yes	No 🗸
Management Syndicate Any other Provide the details of the action taken	body

## Part – B

## Criterion – I

## I. Curricular Aspects

Level of the Programme	Number of existing Programmes	Number of programmes added during the year	Number of self-financing programmes	Number of value added / Career Oriented programmes
PhD				
PG	09	Nil	Nil	Nil
UG	14	Nil	01	Nil
PG Diploma				
Advanced Diploma				
Diploma				
Certificate	Nil	Nil	Nil	Nil
Others		Nil	Nil	Nil
Total	23		01	
Interdisciplinary				
Innovative				

1.1 Details about Academic Programmes

1.2 (i) Flexibility of the Curriculum: CBCS/Core/Elective option / Open options (ii) Pattern of programmes:

Pattern	Number of programmes
Semester	24 (09 in PG and 15 in UG)
Trimester	Nil
Annual	Nil

1.3 Feedback from stake	holders*	Alumni	Parents	Em	ployers	Students	$\checkmark$
(Annexure-03) Mode of feedback :	Online	Man	ual C	Co-operatin	g schools (for	r PEI)	

#### \*Please provide an analysis of the feedback in the Annexure

1.4 Whether there is any revision/update of regulation or syllabi, if yes, mention their salient aspects.

1.5 Any new Department/Centre introduced during the year. If yes, give details.

### **Criterion – II**

### 2. Teaching, Learning and Evaluation

2.1 Total No. of	Total	Asst. Professors	Associate Professors	Professors	Others
permanent faculty	12	12	0	0	-

2.2 No. of permanent faculty with Ph.D.

2.3 No. of Faculty Positions Recruited (R) and Vacant (V)	Asst. Professors		Associate Professors		Professors		Others		Total	
during the year	R	V	R	V	R	V	R	V	R	V
	Nil	18	Nil	Nil	Nil	Nil	Nil	Nil	Nil	18

09

09

2.4 No. of Guest and Visiting faculty and Temporary faculty

2.5 Faculty participation in conferences and symposia:

No. of Faculty	International level	National level	State level
Attended			
Presented papers		01	
Resource Persons			

2.6 Innovative processes adopted by the institution in Teaching and Learning:

\*making lesson plans of the subject by teachers. \*giving assignments to students and evaluation \*use of social media platforms to disseminate relevant information \* use of ICT in science subjects

2.7 Total No. of actual teaching days during this academic year

>180

2.8 Examination/ Evaluation Reforms initiated by the Institution (for example: Open Book Examination, Bar Coding, Double Valuation, Photocopy, Online Multiple Choice Questions) Internal, Assignment, Unit test and viva -voce

- 2.9 No. of faculty members involved in curriculum restructuring/revision/syllabus development as member of Board of Study/Faculty/Curriculum Development workshop
- 2.10 Average percentage of attendance of students

>75	

## 2.11 Course/Programme wise

### Distribution of pass percentage: S

Session 2016-17

Title of the Programme	Total no. of students		D	ivision		
	appeared	Distinction %	I %	II %	III %	Pass %
BA I Sem Hindi Language	241	-	1.24	20.74	34.43	56.84
BA II Sem Hindi Language	233	-	8.15	62.23	23.60	93.99
BA I Sem Hindi Literature	202	-	3.43	27.27	48.01	79.20
BA II Sem Hindi Literature	184	-	11.14	52.17	31.52	95.10
BA II Year Hindi Literature	197	-	6.59	41.11	47.11	95.43
BA III Year Hindi Literature	118	-	5.93	85.59	7.62	99.15
MA II Sem Hindi Literature	08	-	50	50	-	100
MA IV Sem Hindi Literature	07	-	57.14	42.85	-	100
BA I Sem Geography	17	-	23.52	52.94	-	76.47
BA II Sem Geography	17	5.88	29.41	41.17	-	64.70
BA II Year Geography	10	-	10	90	-	100
BA III year Geography	9	-	66.67	33.34	-	100
BA I Sem Economics	103	-	11	40	40	70.87
BA II Sem Economics	103	-	1.9	40	34	67.96
BA II Year Economics	11	-	36.36	63.64	0	100
BA III year Economics	41	-	34	63	46	97.5
MA II Sem Economics	1	-	0	100	0	100
MA IV Sem Economics	1	-	100	0	0	100
BA I Sem Political Science	142	-	22	67	11	94
BA II Sem Political Science	116	-	12	51	37	88
BA II Year Political Science	148	-	5	78	17	99
BA III year Political Science	90	-	5	82	13	99
BA I Sem English Language	69	-	0	52.18	47.82	66.66
BA II Sem English Language	70	-	5	30	65	57
BA I Sem English Literature	76	-	14.28	67.85	17	73.68
BA II Sem English Literature	70	-	5	30	65	57
BA II Year Engliash Literature	15	-	0	27.27	72.72	73.33
BA III Year English Literature	44	-	6.81	86.36	6.81	100
BA I Sem History	138	-	11	65	22	98
BA II Sem History	132	-	11	34	37	82
BA II Year History	129	-	7	55	38	100
BA III year History	101	3	38	53	9	100
MA II Sem History	19	-	100	0	0	100
MA IV Sem History	16	-	19	0	0	19
BA I Sem Sanskrit	102	5.88	30	43	22	93.13
BA II Sem Sanskrit	102	1.96	12	22	34	66.66
BA II Year Sanskrit	67	1.49	28	36	01	97.01
BA III year Sanskrit	54	-	03	18	29	92.59
B.Sc. I Sem Mathematics	47	-	6.38	51	19	76.59
B.Sc. II Sem Mathematics	47	-	0	21.27	40.40	61.17

B.Sc. II Year Mathematics	14	-	0	57.1	21.4	78.5
B.Sc. III Year Mathematics	8	-	50	37.5	12.5	100
B.Sc. I Sem Physics	47	4.2	44	38	10.6	92.61
B.Sc. II Sem Physics	47	0	8.5	31.9	38.2	78.6
B.Sc. II Year Physics	14	0	35.7	50	0	85
B.Sc. III Year Physics	8	0	75	25	0	100
M.Sc. I Sem Physics	10	0	10	40	0	50
M.Sc. II Sem Physics	9	0	11	55.5	0	66.66
M.Sc. III Sem Physics	3	0	33.33	33.33	0	66.66
M.Sc. IV Sem Physics	3	0	33.33	33.33	0	66.66
B.Sc. I Sem Chemistry	100	0	7	35	41	83
B.Sc. II Sem Chemistry	100	0	3	24	24	51
B.Sc. II Year chemistry	39	0	5.14	43.58	51.28	76.92
B.Sc. III Year Chemistry	25	0	8	72	20	84
M.Sc. I Sem Chemistry	4	0	0	75	25	25
M.Sc. II Sem Chemistry	4	0	0	25	0	25
M.Sc. III Sem Chemistry	4	0	100	0	0	100
M.Sc. IV Sem Chemistry	4	0	25	75	0	100
B.Sc. I Sem Zoology	53	3.77	20.75	35.84	3.77	60.37
B.Sc. II Sem Zoology	47	6.38	42.55	38.29	10.63	91.48
B.Sc. II Year Zoology	23	4.34	69.56	26.08	0	95.65
B.Sc. III Year Zoology	16	0	75	25	0	100
M.Sc. I Sem Zoology	01	0	100	0	0	100
M.Sc. II Sem Zoology	01	0	100	0	0	100
B.Sc. I Sem Botany	53	0	18.81	62.21	7.54	88.6
B.Sc. II Sem Botany	47	0	10.6	36	4.25	50.9
B.Sc. II Year Botany	23	4.3	56	44	0	100
B.Sc. III Year Botany	16	0	56	44	0	100
M.Sc. I Sem Botany	7	0	0	85	0	85
M.Sc. II Sem Botany	6	0	0	100	0	100
M.Sc. III Sem Botany	7	0	28	72	0	100
M.Sc. IV Sem Botany	7	0	57	0	0	57

 $2.12 \ How \ does \ IQAC \ Contribute/Monitor/Evaluate \ the \ Teaching \ \& \ Learning \ processes:$ 

Faculty / Staff Development Programmes	Number of faculty benefitted
Refresher courses	01
UGC – Faculty Improvement Programme	Nil
HRD programmes	Nil
Orientation programmes	01
Faculty exchange programme	Nil
Staff training conducted by the university	Nil
Staff training conducted by other institutions	Nil
Summer / Winter schools, Workshops, etc.	Nil
Others	Nil

2.14 Details of Administrative and Technical staff

Category	Number of Permanent Employees	Number of Vacant Positions	Number of permanent positions filled during the Year	Number of positions filled temporarily
Administrative Staff	25	09	Nil	02
Technical Staff	09	05	Nil	Nil

## **Criterion – III**

Nil

## 3. Research, Consultancy and Extension

#### 3.1 Initiatives of the IQAC in Sensitizing/Promoting Research Climate in the institution

#### 3.2 Details regarding major projects

	Completed	Ongoing	Sanctioned	Submitted
Number	Nil	Nil	Nil	Nil
Outlay in Rs. Lakhs	Nil	Nil	Nil	Nil

#### 3.3 Details regarding minor projects

	Completed	Ongoing	Sanctioned	Submitted
Number	Nil	Nil	Nil	Nil
Outlay in Rs. Lakhs	Nil	Nil	Nil	Nil

#### 3.4 Details on research publications (*Annexure-04*)

	International	National	Others
Peer Review Journals	02	Nil	Nil
Non-Peer Review Journals	Nil	Nil	Nil
e-Journals	Nil	Nil	Nil
Conference proceedings	Nil	Nil	Nil

#### 3.5 Details on Impact factor of publications:

 Range
 Average
 h-index
 Nos. in SCOPUS

### 3.6 Research funds sanctioned and received from various funding agencies, industry and other organisations

Nature of the Project	Duration	Name of the	Total grant	Received
Nature of the Project	Year	funding Agency	sanctioned	
Major projects	Nil	Nil	Nil	Nil
Minor Projects	Nil	Nil	Nil	Nil
Interdisciplinary Projects	Nil	Nil	Nil	Nil

Industry sponsored	ļ	Nil	Nil	Nil		Nil	
Projects sponsored University/ College		Nil	Nil	Nil		Nil	
Students research p	projects	Nil	Nil	Nil		Nil	
Any other (Specify)	)	Nil	Nil	Nil		Nil	
Total		Nil	Nil	Nil		Nil	
<ul><li>3.7 No. of books published</li><li>3.8 No. of University Dep</li><li>3.9 For colleges</li></ul>	ii) Wi	thout ISBN No receiving fun SAP Nil - my	o. Nil	וס וס	ST-FIST 3T Scher 3T Star S	ne/funds -	Jil
3.10 Revenue generated th	nrough co	onsultancy	Nil				
3.11 No. of conferences		Level	International	National	State	University	College
organized by the Instit		Number	Nil	Nil	Nil	Nil	Nil
		Sponsoring agencies	Nil	Nil	Nil	Nil	Nil
3.12 No. of faculty served	as exper	ts, chairperson	ns or resource p	ersons	Nil		
3.13 No. of collaborations		Internatio	onal _ Na	tional _		Any other	-
3.14 No. of linkages create	ed during	g this year	-				
3.15 Total budget for resea	arch for o	current year in	lakhs :				
From Funding agency	-	From	Management of	f University	/College	-	
Total	-						

3.16 No. of patents received this year

Type of Patent		Number
National	Applied	-
national	Granted	-
International	Applied	-
International	Granted	-
Commercialised	Applied	-
	Granted	-

Nil

3.17 No. of research awards/ recognitions received by faculty and research fellows Of the institute in the year

Total	International	National	State	University	Dist	College
Nil						

3.18 No. of faculty from the Institution who are Ph. D. Guides and students registered under them

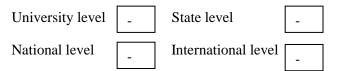
(	01	
		_

3.19 No. of Ph.D. awarded by faculty from the Institution


3.20 No. of Research scholars receiving the Fellowships (Newly enrolled + existing ones)

JRF [	-	SRF	-	Project Fellows	-	Any other	-
						4	


3.21 No. of students Participated in NSS events:



3.22 No. of students participated in NCC events:

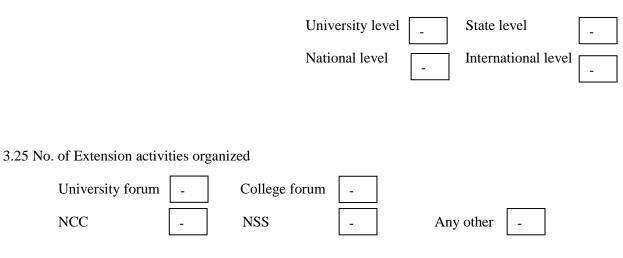


3.23 No. of Awards won in NSS:



3.24 No. of Awards won in NCC:

NCC



3.26 Major Activities during the year in the sphere of extension activities and Institutional Social Responsibility

• NSS camp one day and seven days in local and rural area community.

• Student participated in Voter awareness Programme (Sweep) in Uttarakhand Legislative assembly Election .

## **Criterion – IV** 4. Infrastructure and Learning Resources

4.1 Details of increase in infrastructure facilities:

Facilities	Existing	Newly created	Source of Fund	Total
Campus area	13.5 Acre	-	-	13.5Acre
Class rooms	09	-	-	09
Laboratories	09	-	-	09
Seminar Halls	01	-	-	01
No. of important equipments purchased $(\geq 1-0 \text{ lakh})$ during the current year.	-	-	-	-
Value of the equipment purchased during the year (Rs. in Lakhs)	-	-	-	-
Others	-	-	-	-

4.2 Computerization of administration and library

Administrative office is computerized.

4.3 Library services:

	Exis	Existing		added	Total	
	No.	Value	No.	Value	No.	Value
Text Books	36389	-	975	-	37364	-
Reference Books	1774	-		-	1774	-
e-Books	-	-	-	-	-	-
Journals	-	-	-	-	-	-
e-Journals	-	-	-	-	-	-
Digital Database	-	-	-	-	-	-
CD & Video	-	-	-	-	-	-
Others (specify)	-	-	-	-	-	-

4.4 Technology up gradation (overall)

4.6

	Total Computers	Computer Labs	Internet	Browsing Centres	Computer Centres	Office	Depart- ments	Others
Existing	07	01	01	-	-	02	05	-
Added	01	-	-	-	-	-	01	-
Total	08	01	01	-	-	02	06	-

4.5 Computer, Internet access, training to teachers and students and any other programme for technology upgradation (Networking, e-Governance etc.)

nil	
Amount spent on maintenance in lakhs :	
i) ICT	.10 Lakh
ii) Campus Infrastructure and facilities	.35 Lakh
iii) Equipments	.65 Lakh
iv) Others	Nil
Total :	1.10 lakh

## Criterion – V 5. Student Support and Progression

5.1 Contribution of IQAC in enhancing awareness about Student Support Services

UG

939

PG

103

Nil

Nil

Ph. D.

0

Others

0

Sensitizing students regarding, NSS, , Career Counselling, Sports etc.

5.2 Efforts made by the institution for tracking the progression

Nil

5.3 (a) Total Number of students

(b) No. of students outside the state

(c) No. of international students

 No
 %

 Men
 324
 31
 Women


No	%	
718	69	

Last Year					This Year						
General	SC	ST	OBC	Physically Challenged	Total	General	SC	ST	OBC	Physically Challenged	Total
557	267	01	161	0	986	565	300	02	175	0	1042

Demand ratio

Dropout %


5.4 Details of student support mechanism for coaching for competitive examinations (If any)



#### 5.5 No. of students qualified in these examinations

NET	SET/SLET	GATE	CAT	
IAS/IPS etc	State PSC	UPSC	Others	

#### 5.6 Details of student counselling and career guidance



#### 5.7 Details of campus placement

	Off Campus		
Number of Organizations Visited	Number of Students Participated	Number of Students Placed	Number of Students Placed

#### 5.8 Details of gender sensitization programmes

NSS units/volunteers organised awareness programmes.	

#### 5.9 Students Activities

5.9.1 No. of students participated in Sports, Games and other events

State/ University level	01	National level	-	International level	-
No. of students particip	pated in cul	ltural events			
State/ University level	-	National level	-	International level	-

### 5.9.2 No. of medals /awards won by students in Sports, Games and other events

Sports : State/ University level	02	National level	-	International level	-
Cultural: State/ University level	-	National level	-	International level	-

## 5.10 Scholarships and Financial Support

	Number of students	Amount
Financial support from institution	Nil	Nil
Financial support from government	220	855480
Financial support from other sources	02	22000
Number of students who received International/ National recognitions	Nil	Nil

### 5.11 Student organised / initiatives

Fairs	: State/ University level	-	National level	-	International level	-		
Exhibitio	n: State/ University level	-	National level	-	International level	-		
5.12 No	2 No. of social initiatives undertaken by the students							
5.13 Maj	5.13 Major grievances of students (if any) redressed:							

## Criterion – VI

### 6. Governance, Leadership and Management

6.1 State the Vision and Mission of the institution

- To improve education quality.
  - To Increase the equal opportunity for all.
  - To Increase Skill development.

6.2 Does the Institution has a management Information System

Nil

6.3 Quality improvement strategies adopted by the institution for each of the following:

6.3.1 Curriculum Development

Nil

6.3.2 Teaching and Learning

\*Teaching and learning materials like posters, slides ,computer assisted learning are utilized by some of the department

\*encouraging the learners to ask question during teaching process in order to clear the doubts

\* submitting assignments.

6.3.3 Examination and Evaluation

Internal evaluation and assignments are undertaken. Internal assessment is done throughout the semester in the form of internal assessment examination and assignments.

6.3.4 Research and Development

Dissertation for PG students.

6.3.5 Library, ICT and physical infrastructure / instrumentation

New books are purchased to improve the educational quality.

#### 6.3.6 Human Resource Management

Nil			

#### 6.3.7 Faculty and Staff recruitment

Nil

#### 6.3.8 Industry Interaction / Collaboration

Nil

#### 6.3.9 Admission of Students

Merit Wise admission for students.

6.4 Welfare schemes for

Teaching	
Non teaching	
Students	$\checkmark$

6.5 Total corpus fund generated

6.6 Whether annual financial audit has been done Yes

No 🗸

6.7 Whether Academic and Administrative Audit (AAA) has been done?

Audit Type	External		Internal		
	Yes/No	Agency	Yes/No	Authority	
Academic					
Administrative					

#### 6.8 Does the University/ Autonomous College declares results within 30 days?

For PG Programmes

For UG Programmes	Yes No 🗸	

Yes

No | 🗸

6.9 What efforts are made by the University/ Autonomous College for Examination Reforms?

Nil

6.10 What efforts are made by the University to promote autonomy in the affiliated/constituent colleges?

Nil

6.11 Activities and support from the Alumni Association

Suggestions & feed back.

6.12 Activities and support from the Parent – Teacher Association

Suggestions & feed back for discipline and quality improvment.

6.13 Development programmes for support staff

6.14 Initiatives taken by the institution to make the campus eco-friendly

Plantation.

Use of led bulbs.

## Criterion – VII

### 7. Innovations and Best Practices

7.1 Innovations introduced during this academic year which have created a positive impact on the functioning of the institution. Give details.

Nil

7.2 Provide the Action Taken Report (ATR) based on the plan of action decided upon at the beginning of the year

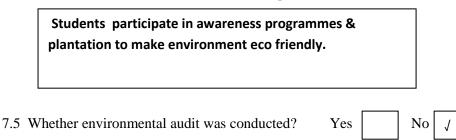
Nil

7.3 Give two Best Practices of the institution (please see the format in the NAAC Self-study Manuals)

- Merit Wise admission procedure.
- Use of teaching learning materials to create interest among students.

\*Provide the details in annexure (annexure need to be numbered as i, ii,iii)

7.4 Contribution to environmental awareness / protection



7.6 Any other relevant information the institution wishes to add. (for example SWOT Analysis)

8. Plans of institution for next year

- Merit wise admission procedure.
- 80% attendance compulsory for UG & PG.
- Seminar, Group discussion and presentation for UG and PG .

Name Dr. JyotiNilsesPert Name Diclande

Signature of the Coordinator, IQAC

Signature of the Chairperson, IQAC

Annexure-01

## **Minutes of IQAC Meeting**

### **SESSION 2016-17**

Dated 25/07/2017

The first meeting of IQAC for the session 2016-17 was held on 25/07/2016 Following members were present in the meeting-

- 1. Dr. D.K.Pande, Principal
- 2. Dr. J.N.PANT, co-ordinator IQAC
- 3. Dr. D.S. KHATI co- coordinator
- 4. Dr. Pramod Kothari
- 5. Dr. L. D. mishra

Dr. P. C. Mathpal and Dr. M. S. Kutiyal were also asked to be present in the meeting. Mr. Ratnakar Pandey, a local involved in many social activities and running self financed computer certificate course in the college, was invited as a guest to enrich the proceeding.

First of all achievement of the last session were brought to the notice of members by Dr J N Pant.

- It was informed that admission in the last session was strictly on the basis of merit and within available seats in various subjects.
- Faculty members prepared their teaching plans and completed syllabus in time.
- Assignments were given to the students and evaluated by the teachers.
- College teams of Cricket, Volley ball, Table tennis, Hand ball and athletics

Participated in inter- collegiate tournaments organized by the University and in and won 2 gold medals in athletics.

• NSS unit was used to clean college premise through 'shramdan' and water

bodies around Berinag were also cleaned by students under SPARSH GANGA programme.

- A poetry recital programme namely 'K' se Kavita was organized jointly by Hindi and History departments.
- Maintenance work was undertaken in old building and floor repairing, varnishing painting of doors, walls and roofs were done.
- AISHE data was timely uploaded by the nodal officer.

Members expressed their satisfaction but also called upon for further improvement in current session.

MINUTES-----

- It was resolved in the meeting that in the beginning of the session, science students should be counselled and helped to adjust to new teaching environment by giving them preparatory and remedial classes.
- 2. College being situated in a remote area, it was decided that some lecturers should be arranged via satellite. A room for this purpose should properly be furnished and necessary preparations be made.
- 3. Students should be encouraged to learn use of computer and for this purpose, computer lab established under 'UTAKARAH" should be thrown open to those who are willing to learn.
- 4. Attempts should be made to get financial help for meritorious but poor students.
- 5. Students should be given regular assignments to measure their progress.
- 6. It would be prudent for the teachers to go for refresher / orientation courses and they should be motivated to take these courses.
- 7. Preparations should be made for NAAC accreditation of the college.
- 8. Co-curricular / extra-curricular and sports activities should be given a fillip by time to time engagement of students in these activities.
- 9. AISHE data should be updated and timely uploaded.
- 10. Various social media platforms, useful link for teaching materials should be used to provide material beneficial to students in their subject learning and also keeping them informed about various career options.

- 11. Career counselling shall be undertaken.
- 12. Attempts should be made to involve students in various social awareness programmes
- 13.Departmental forums viz; Wibhageey Parishad should be energized to organize co- curricular activities.
- 14. To help students in procuring subject matter on topics not available in library, books should be downloaded from free links and stored in digital mode. It will be the inception of D library.
- 15. Campus should be made tobacco and polythene free.
- 16. Last, but not the least, Admission should be given strictly be given on the basis of merit within the limit of seats allotted to the college.

The meeting ended with vote of thanks by Dr. Dheeraj Singh Khati.

## **Minutes of IQAC Meeting**

### **SESSION 2016-17**

Dated 06/01/2017

The second meeting of IQAC was held on 06/01/2017.

Following members were present in the meeting-

1.Dr. D.K.Pande, Principal

2. Dr J.N.PANT, co-ordinator IQAC

3.Dr D .S. KHATI co- ordinator

4. Dr. P.C. Mathpal

5. Dr. M. S. kutiyal

6. Dr. Pramod Kothari

7.Dr L. D. mishra

At the beginning of the meeting, the members were apprised of the progress made so far.

- It was informed that preparatory classes were taken by Dr. Mathpal in mathematics for new entrants at graduation level in the last week of July and first week of august 2016.
- Students also showed interest in learning computer availing the facility of computer lab
- Admissions were given strictly on the basis of merit and within prescribed limit.
- Assignments were given to semester students and were duly evaluated by concerned teachers.
- AISHE data was updated and uploaded.
- Students actively participated in voters awareness programme under the guidance of Dr M S Kutiyal.
- College teams in table tennis, volley ball ,hand ball ,cricket etc participated in intercollegiate tournaments organized by kumaun University.

MINUTES-----

1. Students should be encouraged to learn skills which enable them to earn while they learn.

2. Separate chambers should be provided to faculty in case departmental rooms are not available.

3. Efforts should be made to go for NAAC accreditation.

4. Career counseling should be held. Various social media platforms like whatsapp groups should be formed and relevant information, links, available learning material etc should be exchanged.

5. Efforts should be made to seek financial help for meritorious but very poor students of the college.

6. Feedback from the students should also be taken and analyzed. It will help in improving learning environment in the college.

The meeting ended with vote of thanks by Dr. Dheeraj Singh Khati.

### Government P G College Berinag, Pithoragarh Analysis for teacher evaluation by students 2016-2017

The college has obtained feedback from students through questionnaire. There are 5 questions in the feedback form. Collection of feedback forms has been done from students of different subjects. The analysis of feedback forms is also done.

#### Subject wise Evaluation

S. No	Question	Ex %	Good %	Avg %	Poor %
1	Punctuality in the Class	28.4	71.6	-	-
2	Regularity in taking Classes	39.7	55.3	5	-
3	Students' attendance/ presence in the class of teacher who is being evaluated	85	15	-	-
4	Completes syllabus of the course in time	38.4	61.6	-	-
5	Scheduled organization of assignments, class test, quizzes and seminars	81.7	15.1	3.3	-

#### For Botany Subject

#### For Chemistry Subject

-		1	1		
S.	Question	Ex	Good	Avg	Poor
No		%	%	%	%
1	Punctuality in the Class	58.4	38.3	3.3	-
2	Regularity in taking Classes	60.1	33.3	6.6	-
3	Students' attendance/ presence in the class of teacher who is being evaluated	41.8	53.3	3.3	1.6
4	Completes syllabus of the course in time	51.7	38.3	10	-
5	Scheduled organization of assignments, class test, quizzes and seminars	53.3	26.6	18.3	1.6

### For Zoology Subject

S. No	Question	Ex %	Goo d %	Avg %	Poor %
1	Punctuality in the Class	90	10	-	-
2	Regularity in taking Classes	75	25	-	-
3	Students' attendance/ presence in the class of teacher who is being evaluated	100	-	-	-
4	Completes syllabus of the course in time	100	-	-	-
5	Scheduled organization of assignments, class test, quizzes and seminars	100	-	-	-

### For Maths Subject

S. No	Question	Ex %	Goo d %	Avg %	Poor %
1	Punctuality in the Class	50	42.5	5	2.5
2	Regularity in taking Classes	32.5	45	20	2.5
3	Students' attendance/ presence in the class of teacher who is being evaluated	65	32.5	2.5	-
4	Completes syllabus of the course in time	27.5	45	27.5	-
5	Scheduled organization of assignments, class test, quizzes and seminars	35	57.5	7.5	-

### For Physics Subject

S. No	Question	Ex %	Goo d %	Avg %	Poor %
1	Punctuality in the Class	50	42.5	5	2.5
2	Regularity in taking Classes	32.5	45	20	2.5
3	Students' attendance/ presence in the class of teacher who is being evaluated	65	32.5	2.5	-
4	Completes syllabus of the course in time	27.5	45	27.5	-
5	Scheduled organization of assignments, class test, quizzes and seminars	35	57.5	7.5	-

### For English Subject

S. No	Question	Ex %	Goo d %	Avg %	Poor %
1	Punctuality in the Class	90	10	-	-
2	Regularity in taking Classes	65	35	-	-
3	Students' attendance/ presence in the class of teacher who is being evaluated	95	5	-	-
4	Completes syllabus of the course in time	40	60	-	-
5	Scheduled organization of assignments, class test, quizzes and seminars	80	20	-	-

### For Sociology Subject

S. No	Question	Ex %	Goo d %	Avg %	Poor %
1	Punctuality in the Class	75	25	-	-
2	Regularity in taking Classes	65	35	-	-
3	Students' attendance/ presence in the class of teacher who is being evaluated	90	10	-	-
4	Completes syllabus of the course in time	75	25	-	-
5	Scheduled organization of assignments, class test, quizzes and seminars	65	35	-	-

### For Sanskrit Subject

S. No	Question	Ex %	Goo d %	Avg %	Poor %
1	Punctuality in the Class	100	-	-	-
2	Regularity in taking Classes	100	I	-	-
3	Students' attendance/ presence in the class of teacher who is being evaluated	100	-	-	-
4	Completes syllabus of the course in time	100	-	-	-
5	Scheduled organization of assignments, class test, quizzes and seminars	100	-	-	-

### For Political Science Subject

		1		1	
S.	Question	Ex %	Goo	Avg	Poor
No			d %	%	%
1	Punctuality in the Class	40	50	10	-
•	Regularity in taking Classes	25	(5		
2	Regularity in taking Classes	35	65	-	-
3	Students' attendance/ presence in the class	80	20	-	-
	of teacher who is being evaluated				
4	Completes syllabus of the course in time	40	55	5	-
5	Scheduled organization of assignments,	65	35	-	-
	class test, quizzes and seminars				

## For Economics Subject

S. No	Question	Ex %	Goo d %	Avg %	Poor %
1	Punctuality in the Class	75	25	-	-
2	Regularity in taking Classes	75	25	-	-
3	Students' attendance/ presence in the class of teacher who is being evaluated	90	10	-	-
4	Completes syllabus of the course in time	77.5	22.5	-	-
5	Scheduled organization of assignments, class test, quizzes and seminars	97.5	2.5	-	-

## For Geography Subject

S. No	Question	Ex %	Goo d %	Avg %	Poor %
1	Punctuality in the Class	90	10	-	-
2	Regularity in taking Classes	87.5	12.5	-	-
3	Students' attendance/ presence in the class of teacher who is being evaluated	97.5	2.5	-	-
4	Completes syllabus of the course in time	60	40	-	-
5	Scheduled organization of assignments, class test, quizzes and seminars	85	15	-	-

### For History Subject

S. No	Question	Ex %	Goo d %	Avg %	Poor %
1	Punctuality in the Class	62.5	37.5	-	-
2	Regularity in taking Classes	65	35	-	-
3	Students' attendance/ presence in the class of teacher who is being evaluated	82.5	17.5	-	-
4	Completes syllabus of the course in time	35	65	-	-
5	Scheduled organization of assignments, class test, quizzes and seminars	77.5	22.5	-	-

### For Hindi Subject

S. No	Question	Ex %	Goo d %	Avg %	Poor %
1	Punctuality in the Class	90	10	-	-
2	Regularity in taking Classes	81.7	18.3	-	-
3	Students' attendance/ presence in the class of teacher who is being evaluated	90	10	-	-
4	Completes syllabus of the course in time	73.4	26.6	-	-
5	Scheduled organization of assignments, class test, quizzes and seminars	86.7	13.3	-	-

### Teacher wise Evaluation

S.	Name of Teacher	Questions	I	II		IV	V
No.		$\Rightarrow$					
1	Mr Sanjay Kumar		80% G, 20% Ex	75% G, 25% Ex	20% G, 80% Ex	85% G, 15% Ex	15% G, 85% Ex
2	Dr J. N. Pant		80% G, 20% Ex	50% G, 15% Av 35% Ex	5% G, 95% Ex	65% G, 35% Ex	15% G, 10% Av 75% Ex
3	Dr Beena Lohiya		55% G, 45% Ex	35% G, 65% Ex	20% G, 80% Ex	35% G, 65% Ex	15% G, 85% Ex
4	Dr Pramod Kothari		50% G, 50% Ex	60% G, 40% Ex	65% G, 5% Av 30% Ex	65% G, 15% Av 20% Ex	55% G, 35% Av 10% Ex
5	Mr Bittu Singh		20% G, 10% Av	15% G, 20% Av	45% G, 5% Av	20% G, 15% Av	10% G, 5% Av

		70% Ex	65% Ex	45% Ex, 5% P	15% Ex	80% Ex, 5% P
6	Dr Deepshekha Punetha	45% G, 55% Ex	25% G, 75% Ex	50% G, 50% Ex	30% G, 70% Ex	15% G, 15% Av
L						70% Ex
7	Mr K D Joshi	100%	100%	100%	100%	100%
8	Dr P C Mathpal	30% G, 5%	45% G, 30%	10% G,	45% G,	80% G,
		Av	Av	90% Ex	35% Av	20% Ex
		60% Ex, 5% P	20% Ex, 5% P		20% Ex	
9	Dr Meenakshi Mehra	55% G, 5%	45% G, 10%	55% G,	45% G,	35% G,
		Av	Av	5% Av	20% Av	15% Av
		40% Ex	45% Ex	40% Ex	35% Ex	50% Ex
10	Dr D S Khati	50% G, 10%	35% G, 65%	20% G,	55% G,	35% G,
		Av	Ex	80% Ex	5% Av	65% Ex
		40% Ex			40% Ex	
11	Dr Liladhar Mishra	10% G, 90%	35% G, 65%	5% G,	60% G,	20% G,
		Ex	Ex	95% Ex	40% Ex	80% Ex
12	Mr Arun Kumar	25% G, 75%	35% G, 65%	10% G,	25% G,	35% G,
		Ex	Ex	90% Ex	75% Ex	65% Ex
13	Mrs Pratibha Bisht	15% G, 85% Ex	20% G, 80% Ex	10% G, 90% Ex	15% G, 85% Ex	5% G, 95% Ex
1.4	Mr.T.D. Dondou	35% G, 65%	30% G, 70%	10% G,	30% G,	100% Ex
14	Mr T D Pandey	Ex	Ex	90% Ex	70% Ex	10070 EX
15	Mr C P Arya	5% G, 95%	20% G, 80%	5% G,	40% G,	15% G,
		Ex	Ex	95% Ex	60% Ex	85% Ex
16	Mr R P Pant	15% G, 85%	5% G, 95%	100% Ex	40% G,	15% G,
		Ex	Ex		60% Ex	85% Ex
17	Mr M S Kutiyal	15% G, 85%	15% G, 85%	5% G,	65% G,	10% G,
		Ex	Ex	95% Ex	35% Ex	90% Ex
18	Mrs Garima Pandey	60% G, 40% Ex	55% G, 45% Ex	30% G, 70% Ex	65% G, 35% Ex	35% G, 65% Ex
19	Dr Kanchan Bhandari	10% G, 90% Ex	25% G, 75% Ex	100% Ex	100% Ex	100% Ex
20	Dr Jaya Upreti	10% G, 90% Ex	25% G, 75% Ex	100% Ex	100% Ex	100% Ex
21	Dr L P Verma	30% G, 5%	45% G, 30%	10% G,	45% G,	80% G,
		Av	Av	90% Ex	35% Av	20% Ex
		60% Ex, 5% P	20% Ex, 5% P		20% Ex	
		r f				

22	Mr K C Mishra	55% G, 5%	45% G, 10%	55% G,	45% G,	35% G,
		Av	Av	5% Av	20% Av	15% Av
		40% Ex	45% Ex	40% Ex	35% Ex	50% Ex
23	Dr Deepa Pant	15% G, 85%	25% G, 75%	15% G,	35% G,	20% G,
		Ex	Ex	85% Ex	65% Ex	80% Ex
24	Mrs Parvati	15% G, 85%	25% G, 75%	15% G,	35% G,	20% G,
		Ex	Ex	85% Ex	65% Ex	80% Ex
25	Mr H S Jarmal	100% Ex	5% G, 95%	100% Ex	10% G,	100% Ex
			Ex		90% Ex	

It is analyzed that, student need more practical knowledge of subject. The students feel that, current teaching is good as compared to other university. Teachers also suggested that, there is need for new activities which enhances the student's employability.

Annexure-04

#### **Research papers**

- **1-** Prakash C. mathpal, L.K. Joshi, M.C.Joshi, N.Chandra, "common fixed Point Theorems for Hybrid Pair of mappings" Filomat 31(10), 2975-2979, 2017.
- P. Kothari, Deepshekha Punetha, Geeta Tewari, "Effect of Different Manure Application on Organic Carbon of Soil sample from Agra city", International Journal of latest technology in Engineering, Management & Applied Science, vol. 6, (VI),133-135, (2017).